EXTRAORDINARY GENERAL MEETING OF SHAREHOLDERS

PORTUGAL TELECOM, SGPS S.A.

27 March 2014

PROPOSAL OF THE BOARD OF DIRECTORS

SOLE ITEM ON THE AGENDA:

(To deliberate on the participation in the Capital Increase of Oi, S.A. through the contribution of assets representing all of the operating assets held by the Portugal Telecom Group and the related liabilities, with the exception of the shares of Oi, the shares of Contax Participações, S.A. and the shares of Bratel BV held directly or indirectly by PT)

Whereas:

- a. Pursuant to the memorandum of understanding appropriately disclosed to the market on 2 October 2013 ("MoU"), PT, Oi, S.A. ("Oi") and certain other companies related to them announced the intention of combining the two businesses of PT and Oi (the "Business Combination"), integrating them into a single Brazilian listed entity, it having been established that such company will be Telemar Participações, S.A. ("CorpCo");
- b. With the Business Combination, the activities and business of PT and Oi will come to be under the control and management of one single entity, allowing synergies to be crystalized, either through PT's achieving economies of scale which would otherwise be difficult to obtain or through Oi's having more direct access to the resources and innovation capabilities of PT;
- c. CorpCo will have its headquarters in Brazil, will integrate, among others, the direct and indirect shareholders of PT and Oi and is expected to be listed on the Bovespa, S.A. Bolsa de Valores, Mercadorias e Futuros ("BM&FBovespa"), on the NYSE Euronext Lisbon regulated market and on the New York Stock Exchange (in the form of American Depositary Receipts), with admission to the Novo Mercado segment of BM&FBovespa and the adoption of the related corporate governance practices, dispersion of the shareholder base of PT and Oi, creation of greater liquidity and obtaining of a greater growth potential for the shares traded;
- d. The implementation of the Business Combination is subject to several conditions, including a series of corporate transactions and their approval by the corporate bodies of each of the companies involved, obtaining the necessary legal and regulatory authorizations and applicable consents from creditors and third parties. The definitive agreements governing the necessary steps for the implementation of the Business Combination have already been agreed and signed (the "Definitive Agreements"), as announced on 20 February 2014;
- e. Within the scope of the process leading to said Business Combination, it is intended in particular that a share capital increase of Oi (the "Oi Capital Increase") will be undertaken, in which a portion of the new shares to be issued will be subscribed through a contribution in kind corresponding to the shares held by PT in a company holding or to hold all of the operating assets relating to its business (except for the shares directly or indirectly held in Oi,

Contax Participações, S.A. ("Contax") and Bratel B.V.) and the liabilities of PT on the date of the contribution, as considered in the Valuation Report, a copy of which is attached hereto (Schedule 1) ("PT Assets");

- f. So as to guarantee the conditions suitable for PT to make the aforementioned contribution in kind, prior to the Oi Capital Increase PT will implement a reorganization of its assets. As a result, all the shares of the companies holding the assets and liabilities corresponding to PT's business have been or will be transferred so that they are owned directly or indirectly by PT Portugal, SGPS, S.A. ("PT Portugal"). The shares of capital stock of PT Portugal will transferred in the contribution in kind mentioned above;
- g. Under applicable Brazilian law, the PT Assets corresponding to the contribution in kind were valued by an independent valuation firm, as per the Valuation Report attached hereto;
- h. For purposes of the subscription in the Oi Capital Increase, the Board of Directors of Oi has determined a value for the PT Assets of €1,750 million. On the execution date of the Definitive Agreements, such amount was consistent with the range set forth in the MoU signed on 1 October 2013, corresponding to €1,900 million, when the dividends to be paid by PT before the completion of the Business Combination under its previously announced dividend policy and other costs associated with the transaction, as foreseen in the MoU, are taken into account, both of which have been considered in the Valuation Report;
- i. As established in the MoU and in the Definitive Agreements, the value in Euros of the PT Assets was converted into 5,709.9 million Reais on 20 February 2014 (the day preceding the date of first publication of the notice for the Extraordinary General Meeting of the shareholders of Oi). The value in Reais which will apply for purposes of the subscription and contribution in kind by PT in the Oi Capital Increase was fixed as from that date;
- j. The Report and the value of the PT Assets in Reais to be contributed by PT for purposes of the subscription in the Oi Capital Increase will be submitted, in accordance with Brazilian law, to the Oi General Meeting of Shareholders to be called for such purpose;
- k. As consideration for the contribution of PT Portugal within the Oi Capital Increase, PT will subscribe for ordinary and preferential shares. For such purpose, PT will benefit from the assignment of the priority rights to be assigned to it by Telemar Participações, S.A., AG Tel and LF Tel, with the shares being subscribed at a price per share equal to that established for the portion of the Oi Capital Increase to be made in cash and to be determined through the bookbuilding process;
- I. After completion of the Oi Capital Increase, it is specifically envisaged that, subject to approval in a general meeting of the respective shareholders, (i) the control structure of CorpCo will be simplified through a corporate reorganization of the various holding companies which are direct and indirect shareholders of CorpCo, whereby, among other effects, PT will directly hold Oi shares corresponding to its indirect stake in CorpCo (the "Corporate Reorganization"); (ii) all the shares representing the share capital of Oi will be incorporated into CorpCo, with the Oi ordinary and preferential shares to be exchanged for ordinary shares of CorpCo and with Oi becoming a wholly owned subsidiary of CorpCo (the "Incorporation of Oi"); and (iii) PT will be incorporated into CorpCo through a merger transaction through which PT will cease to exist, with the shares of PT being exchanged for shares representing the share capital of CorpCo (the "PT Merger");
- m. With the completion of the Oi Capital Increase, certain agreements will come into force binding the votes of PT and other parties involved, the shareholders of CorpCo and Oi, with a view to carrying out the Corporate Reorganization and the Incorporation of Oi. Should these events not occur, for whatever reason, the stake of PT in CorpCo and, indirectly, in Oi, will remain bound to the current shareholders' agreements and to the voting and transfer

restrictions established therein, duly adapted, notably to maintain the rights of the parties now in effect and to provide for continuing efforts toward the completion of the Business Combination, in accordance with the principles originally established. Still in this case, PT will not be able to trade its shares in Oi (neither those already currently held nor those acquired under the Oi Capital Increase) until 31 December 2014, without prejudice to the lock-up agreement described below;

- n. Pursuant to the documentation of the Oi Capital Increase, it is expected that PT will enter into an agreement with the placement banks not to dispose of the Oi shares subscribed by PT in the Oi Capital Increase, and subsequently the CorpCo shares for which the former will be exchanged under the Incorporation of Oi (lock-up), for a period to be established, estimated from 90 to 180 days as from the completion of the Oi Capital Increase. Such lock-up will not be applicable to the shareholders of PT after the completion of the PT Merger, where the shares they hold in PT's share capital will be exchanged for CorpCo shares;
- o. The PT Merger Agreement to be prepared jointly by the management bodies of PT and CorpCo will be submitted at the appropriate time for the approval of the Shareholders at a General Meeting to be called to such purpose after the completion of the Oi Capital Increase. Pursuant to such General Meeting, and should the transaction be approved by the Shareholders, the final terms of the transaction to be undertaken will be determined, including the final exchange ratio for the merger (which depends on the number and price of the shares to be subscribed for by PT in the Oi Capital Increase);
- p. Therefore, and notwithstanding PT's contribution of the PT Assets within the Oi Capital Increase, it is possible that the PT Merger will not be completed, namely if it is not approved by the Shareholders. In such case, PT will exclusively hold a stake in CorpCo (after the completion of the Incorporation of Oi) with the Shareholders maintaining a direct stake in PT, which will remain listed on the NYSE Euronext. In such an event, under the agreements executed in connection with the Business Combination, it was established as a condition that PT will be limited to exercising 7.5% of the voting rights of CorpCo, after the Incorporation of Oi, regardless of the stake effectively held;
- q. The stake of PT in the Oi Capital Increase is subject to the satisfaction of various conditions (without prejudice to the ability of PT or Oi, as applicable, to waive any such condition, to the extent legally permitted), including the approval by the shareholders' General Meeting of PT and Oi, the obtaining of any legal and regulatory authorizations, notably the authorization/non-opposition for all steps of the Business Combination by the Brazilian telecom regulator (*Agência Nacional de Telecomunicações*) ("Anatel") and by the Portuguese Antitrust Authorities (*Autoridade da Concorrência Portuguesa*) ("AdC"), the obtaining of consents from lenders and third parties and the final and valid consummation of the Oi Capital Increase, including the subscription of the cash portion in a minimum amount of 7 billion Reais;
- r. PT may opt not to carry out the subscription of the Oi Capital Increase in the event its corporate stake in CorpCo, as a result of the subscription orders of the Oi Capital Increase, on a fully diluted basis after the Incorporation of Oi, is equal to or lower than 36.6% of the shares representing the share capital of CorpCo. Similarly, Oi may opt not to allow PT to participate in the Oi Capital Increase should it be verified up to the end of the bookbuilding process that, as a result of the transaction, PT would hold a stake, on a fully diluted basis, greater than 39.6% of the shares representing the share capital of CorpCo;
- s. Given the material nature of the transaction at hand, the Board of Directors decided to request, under article 373, number 3, of the Portuguese Companies Code, the convening of a General Meeting of Shareholders to deliberate on PT's contribution of the PT Assets within the Oi Capital Increase;

t. All the documents relating to the Oi Capital Increase, aside from all the other documents already disclosed by Oi related to the Transaction, will be available to the respective shareholders of Oi and the market in general, and may be consulted on Oi's Investor Relations website (http://ri.oi.com.br), on the IPE system on the website of the CVM (Comissão de Valores Mobiliários, the Brazilian Securities Commission) (www.cvm.gov.br), and on the BM&FBOVESPA website (www.bmfbovespa.com.br).

We propose that the following be approved:

The participation of PT in the Oi Capital Increase, through the contribution of the PT Assets comprising all of the operating assets held by PT (except for the stakes directly or indirectly held in Oi, Contax and Bratel B.V.), and the liabilities of PT on the date of the contribution, as considered in the Valuation Report, a copy of which is attached hereto.

That such contribution be undertaken for the amount of 5,709.9 million Reais, corresponding to the equivalent of 1,750 million Euros, applying the Euro/Real conversion rate on 20 February 2014 (*i.e.*, 3.2628 Reais per Euro), as established in the MoU and the Definitive Agreements and which, considering the dividends to be paid by PT before the completion of the Business Combination under its previously announced dividend policy, subject to the approval of the annual General Meeting, and other costs associated with the transaction, as foreseen in the MoU – both already considered in the Valuation Report – corresponded on that date to $\leq 1,900$ million.

Lisbon, 24 February 2014

The Board of Directors,

Portugal Telecom Valuation Report

February 21, 2014

free translation of the "Laudo de Avaliação" (in Portuguese) furnished by Banco

This document is a free translation of the "Laudo de Avaliação" (in Portuguese) furnished by Banco Santander (Brasil) S.A. on February 21, 2014



Important Notice

1. 1. 1.

Port

2

<u>.</u>0

This document

- Banco Santander (Brasil) S.A. ("Santander") was contracted by Oi S.A. ("Contracting Party" or "Oi") to draw up an economic and financial valuation (the "Valuation") of (i) the operational assets of Portugal Telecom, SGPS S.A. ("Portugal Telecom", "PT" or "Company") contemplated within the non-audited managerial financial statements drawn up by the Company, that exclude the effects of direct or indirect equity holdings on Oi's and Contax Participações S.A.'s capital stock, and (ii) PT liabilities ((i) and (ii), hereinafter jointly referred to as "Contributed Assets" or "PT Ex-Brazil"), which shall be subject to being contributed towards the paying up of a publicly issued capital increase of new shares of Oi's capital stock (the "Transaction"), performed under the Industrial Alliance between Oi and PT (Alianca Industrial entre Oi e PT) publicly disclosed to the markets on October 2, 2013.
- The Valuation was drawn up independently, with the purpose of assessing the Equity Value of the Contributed Assets in the reference date set forth by the Contracting Party. considering the contribution of the Contributed Assets in the paying up of the shares issued in Oi's capital increase and subscribed by PT, and shall be submitted to Oi's general shareholders' meeting, pursuant to the terms set forth in article 170, §3°, and in article 8 of Law No. 6.404, dated of December 15, 1976, as altered from time to time ("Corporation Law").
- The economic and financial criteria utilized for the valuation of the Contributed Assets was defined by the Contracting Party's management, whereas Santander's responsibility, based 3. upon its expertise and specialization, was to define the valuation methodology that, in its opinion, adequately reflects the value of the Contributed Assets in accordance with the abovementioned criteria set forth by the Contracting Party.
- The Valuation is Santander's intellectual property and was prepared by Santander, at the Contracting Party's request, exclusively for the resolution of Oi's general shareholders' meeting within the Transaction's scope, and for no other purpose whatsoever. The valuation shall not be utilized, by the Contracting Party, the Company or any third parties, for any other purposes, and shall not be disclosed or made available to third parties or distributed, reproduced or utilized for any other purposes without prior written consent by Santander, except for the Valuation's disclosure to the shareholders and investors of the Contracting Party and the remittance of the electronic version of the Valuation to CVM and the Stock Markets (Bolsas de Valores) in which securities issued by the Contracting Party are listed, pursuant to the respective applicable laws.
- The Valuation was prepared exclusively in Portuguese, and if it is translated to another language, the Portuguese version shall always prevail.
- Santander did not and does not render any recommendation, or express any opinion, either explicitly or implicitly, regarding the terms and conditions of the Transaction.
- Pursuant to the Contracting Party's instructions, the reference date utilized for the Valuation is of December 31, 2013, in accordance with the date utilized in the non-audited managerial 7. financial statements drawn up by the Company, that exclude the effects of direct or indirect equity holdings on Oi's and Contax Participações S.A.'s capital stock, and that was made available by the Contracting Party. Santander did not perform a comparative analysis between the non-audited managerial financial statements utilized in the Valuation and the audited financial statements dated as of December 31, 2013, assuming, for the purposes of the Valuation, that there are no relevant differences in the audited financial statements dated as of December 31, 2013.
- The Contributed Assets were valued as a stand-alone valuation and the potential success or failure of any transaction, including the Transaction regarding the Company, or any of its controlled or affiliates entities, were not considered in the Valuation's results. Santander does not express any opinion regarding the effects that potentially may be generated to the Company upon the consummation of any transactions regarding the Company or any of its controlled or affiliate entities. This Valuation does not consider any previous valuations of the Company, or of its controlled or affiliate entities or even of any securities issued by these entities, drawn up by Santander or by any other institution, within the scope of any past transactions, offers or negotiations involving the Company, or any of its controlled or affiliate entities. In drawing up this Valuation, Santander performed an exclusively economic and financial valuation of the Company, considering, for the purposes of this analysis, solely the contingencies and accruals indicated in the Financial Statements (as defined herein below), and due to this, all other contingencies of any nature, including, without limitation, contingencies of corporate or judicial natures, were not analyzed, reviewed or considered for the purposes of this Valuation.



Important Notice (cont'd)

- **b.2 c.1**
- The Contributed Assets were valued utilizing the discounted cash flow method and the trading multiple method. For the purposes of calculation of the equity value of the Contributed Assets ("Equity Value"), and of the total economic and financial value ("Enterprise Value") of the Contributed Assets, the net debt, net contingencies, actuarial liabilities, estimates of dividends regarding the fiscal year of 2013 to be declared and the accrued dividends stated in the Company's Financial Statements (as defined herein below) dated of 31/12/2013 ("Net < Debt") were discounted.
- 10. The Valuation was drawn up by Santander based upon the information drawn up or made available by the Company and submitted to Santander by the Contracting Party or discussed with the representatives of the Contracting Party and/or the Company, as indicated by the Contracting Party ("Indicated Representatives"), as well as other publicly available information, and projections, estimates and analysis arising from Santander's expertise and experience. No information utilized in the Valuation was considered inconsistent by Santander.
- 11. The Valuation performed by Santander was based on, amongst others, the following information or documents that were made available by the Contracting Party to Santander until 02/18/2014, these which, jointly with the public information, estimates, projections, business plans, budgets, discussions and other information referred to in the items set forth herein below and utilized in the Valuation, are hereinafter jointly referred to as "Information":

(a) Company's audited financial statements dated of 12/31/2012 and non-audited managerial financial statements dated of 12/31/2013, consolidated and adjusted, by the Company, in order to proportionally reflect the contribution of the Contributed Assets (the "Financial Statements"). Santander did not perform a comparative analysis between the non-audited managerial financial statements utilized in the Valuation and the audited financial statements dated as of December 31, 2013, assuming, for the purposes of the Valuation, that there are no relevant differences in the audited financial statements dated as of December 31, 2013; udo de Avaliação" (in Portuguese)

- (b) Public information regarding the business sector that the Company, and its controlled and affiliate entities, have activities;
- (c) Public information regarding the macroeconomic parameters in the places in which the Company possesses relevant business presence:
- (d) Company's business plan for the transactions regarding the Contributed Assets for the periods from 2014 to 2018, drawn up by the Company ("Business Plan"):
- (e) Historical financial and operational information of the Company;
- (f) Company's Net Debt consolidated value, proportionally adjusted with the respective equity stakes held; and
- (g) Discussions with the Indicated Representatives regarding past performances and expectations for the future business of the Company.
- 12. In drawing up the Valuation, Santander contemplated other financial and market studies and analysis and considered other aspects it deemed necessary, including evaluating economic, monetary and market conditions.
- 13. The demographic, macroeconomic and regulatory Information of the markets in which the Company, and its controlled and affiliate entities mentioned in the Valuation have activities, when these were not supplied by the Contracting Party, by the Company or by the Indicated Representatives, were based, amongst others, in publicly renowned sources, considered trustworthy (class entities, governmental authorities and specialized publications) such as Bloomberg, Thomson Reuters, International Monetary Fund and Santander's Economic Department. This document is a free



Important Notice (cont'd)

- 14. The Valuation reflects the financial and accounting conditions of the Company and of the Contributed Assets, pursuant to Information received until 02/18/2014, therefore any alteration in these conditions or regarding any Information arising in a posterior date may alter the results presented herein. Santander is not obliged to, at any time, update, review, correct or 8 restate any information contained in the Valuation, or supply any additional information regarding the Valuation.
- 15. Santander assumes and trusts the preciseness, truthfulness, integrity, consistence, sufficiency and precision of all Information, being these in written form, by means of discussions with the Indicated Representatives, or because they are publicly available, and does not undertake any liability for the preciseness, truthfulness, integrity, consistence, sufficiency and precision of the Information, nor regarding the manner in which they were elaborated. Santander assumes that all Information supplied to Santander or, in any form, made available by the Contracting Party or discussed between Santander and the Indicated Representatives are complete, correct and sufficient for the purposes of the Valuation, and that, as of the date the Information was supplied until the present date, there were no material alterations in the business, financial situation, assets, liabilities, business perspectives, commercial transactions or in the number of shares of the Company's capital stock, as well as there were no other significant facts that could potentially alter the Information, or caused the Information to become incorrect or imprecise in any material aspects or that could potentially have a material effect upon the results of the Valuation.
- 16. Based on the Contracting Party's, the Company's and its Indicated Representatives' statements, Santander adopts the following premises: (i) the financial projections that were supplied by the Contracting Party to Santander were the best existing estimates on the date thereof, and were the best business judgments of the Company's management, regarding the expectations of the Company's future performance, and (ii) the estimates and projections that were supplied by the Contracting Party to Santander or discussed between Santander and the Contracting Party and/or the Company and its Indicated Representatives, especially those of which occurrence depend on future and uncertain events (including incomes, expenses, investments, operational profit or net profit projections) were based on the best business judgment of the Company's management.
- 17. Santander did not undertake the responsibility of conducting, and did not conduct, (i) any valuation of the assets and liabilities (contingents or not) of the Company, its controlled or affiliate entities; (ii) review or due diligence of the Company's financial statements, or its controlled or affiliate entities; (iii) technical due diligence of the Company's, or its controlled or affiliate entities', operations; (iv) valuation of the Company's, or its controlled or affiliate entities', solvency, in accordance with the terms set forth in any legislation related to bankruptcy, insolvency, judicial or extrajudicial restructurings, or any similar matters; or (v) any physical inspections of properties, installations or assets of the Company or of its controlled or affiliate entities.
- 18. Santander does not, and shall not, expressly or implicitly, represent, declare or warrant, in any way, the Information, including studies, projections or predictions of the Company, or of its controlled or affiliate entities, or premises or estimates in which these projections or predictions were based upon, utilized for the drawing up of the Valuation, and does not undertake any responsibility or obligations to indemnify due to the content, preciseness, truthfulness, integrity, consistence, sufficiency and precision of these Information, these which the Contracting Party is solely liable. Santander does not render accounting or legal due diligence services, and the drawing up of the Valuation, by Santander, does not include any services or consulting of this nature.
- Santander is not liable for any direct or indirect losses or losses of profits eventually incurred due to the Valuation. 19.
- 20. The Valuation does not constitute a judgment, opinion or recommendation to the management of the Contracting Party, the Company, its shareholders or any third party regarding the convenience and opportunity, or regarding the decision to perform any transaction involving the assets and liabilities of the Company, including, without limitation, the Transaction, as well as is not destined to fundament any investment or divestment decision.
- 21. The drawing up of economic and financial valuations is a complex process that involves subjective judgments and is not susceptible to a partial analysis or an abstract description. Santander does not attribute specific importance to certain factors contemplated in the Valuation, on the contrary, it performed a qualitative analysis of the importance and relevance of the totality of the factors considered herein. In this sense, the Valuation must be analyzed as a whole and the analysis of selected parts, summaries or specific aspects of the Valuation, without the knowledge and analysis of the Valuation as a whole, may result in an incomplete and incorrect understanding of the analysis performed by Santander and the conclusions contained in the Valuation. This docum



Important Notice (cont'd)

- 22. The estimates and projections contemplated in the Valuation are intrinsically subject to the uncertainties and various events or factors that are beyond the control of the Contracting Party, the Company, as well as Santander, especially regarding those estimates and projections that depend on future and uncertain events. There is no manner to assert that the estimates and projections utilized in the Valuation will be effectively reached. The real results verified in the future may diverge significantly from those suggested in the Valuation. In this sense, Santander does not undertake any responsibility or obligation to indemnify in case any of the future results are different from the estimates and projections presented in the Valuation and does not represent or warrant, in any manner, the above referred estimates and projections. Santander does not undertake responsibility regarding the referred estimates and projections, including the manner in which these were drawn up.
- 23. Other valuations of companies or markets also drawn up by Santander may treat market premises in a different manner than the treatment contemplated in the Valuation, in the sense that the research departments and other departments within Santander and related companies may utilize in its analysis, reports and publications, estimates, projections and methodologies different from those utilized in the Valuation, it being possible that these analysis, reports and publications may contain conclusions diverging from those contained in the 8 Valuation.
- 24. Santander has rendered, directly or by means of related companies, certain financial services and investment banking services to the Contracting Party, the Company, its controlled and affiliate entities, as well as to its controlling companies, by means of which it received remuneration, continues to render the referred services and may, at any moment, render them again. Santander, directly or by means of related companies, is or may become a creditor of the Contracting Party, the Company, its controlled or affiliate entities, as well as its controlling companies, in certain financial transactions, as well as may increase or reduce the volume of the financial transactions with these entities.
- 25. In its ordinary course of business, Santander may negotiate, directly or by means of related entities, securities issued by the Contracting Party, the Company, its controlled and affiliate entities, as well as its controlling companies, on its behalf or on behalf of its clients and, consequently, may, at any time, hold equity positions, bought or sold, of the above referred securities.
- 26. Santander declares that it does not have interest, directly or indirectly, in Oi, PT, its related parties or in the Transaction, that decreases the necessary independence for the performance of its obligations regarding the drawing up of the Valuation.
- 27. Santander shall be remunerated by the Contracting Party for the rendering of services regarding the drawing up of this Valuation. The fees owed by the Contracting Party to Santander are in no way subject to the results of the Valuation. The Contracting Party has agreed to indemnify Santander for certain obligations and liabilities that may arise from the retaining of the services regarding the rendering of services that resulted in this Valuation, except for cases of proven fault, negligence or willful misconduct provided for in article 8, §6 of the Corporation Law.
- 28. Santander declares that it received, from the Contracting Party or the Company, as remuneration for the consulting, valuation, advising and similar services rendered in the last twelve (12) months, excluding the fees owed for the Valuation, the total amount of one million, eight hundred and seventy five thousand Brazilian Reais (BRL 1,875 thousand), owed as fee for the structuring of a Revolving Credit Facility operation.
- 29. The controlling entities and the managers of the Contacting Party and/or the Company did not direct, limit, hinder or practice any acts that had or may have had compromised the access, the utilization or the acknowledgement of information, assets, documents or work methodologies relevant for the quality of the respective conclusions set forth in the works This document is a free tran herein.



Index

1	Executive Summary	6
2	Santander Credentials	9
3	Scope of the Valuation	13
4	Valuation of PT Ex-Brazil	18
	a. Discounted Cash Flow	20
	b. Trading Multiples	28
5	Appendix	32



1. Executive Summary



- According to the material fact publicly disclosed to the markets on October 2, 2013 ("Material Fact"), Oi S.A. ("Oi" or "Contracting Party") informed its shareholders and the market in general that, on that date, Portugal Telecom SGPS S.A. ("Portugal Telecom", "PT" or "Company"), AG Telecom Participações S.A. ("AG"), LF Tel S.A. ("LF"), PASA Participações S.A. ("PASA"), EDSP75 Participações S.A. ("EDSP 75") and Bratel Brasil S.A. ("Bratel Brasil"), and also some shareholders of Portugal Telecom, signed a memorandum of understanding ("MoU") with the objective of establishing the bases and principles that shall regulate negotiations for a potential transaction involving Portugal Telecom, Oi, and some of its controlling shareholders for the creation of a company ("CorpCo").
- Also according to the Material Fact, the CorpCo will concentrate the shareholders of Oi, Portugal Telecom and Telemar Participações S.A. ("TelPart") and combine the businesses and activities conducted by Oi in Brazil and by Portugal Telecom in Portugal, Africa and East Timor, in order to consolidate the Industrial Alliance between Oi and Portugal Telecom, initiated and developed since 2010.
- Santander was contracted by Oi to draw up the Valuation Report of Portugal Telecom's operating assets and liabilities to be contributed on Oi within the Industrial Alliance described in the Material Fact. Once the Contractor defined the financial and economic criteria, Santander, based on its expertise and specialization, defined the valuation methodologies which, in its view, adequately reflect the value of the contributed assets and liabilities in accordance with the criteria established by the Contractor
- This Valuation Report accesses the value of (i) the operational assets of Portugal Telecom, except the effects of direct or indirect equity holdings on Oi's and Contax Participações S.A.'s capital stock and (ii) PT's liabilities ((i) and (ii) hereinafter jointly referred to as "Contributed Assets" or "PT Ex-Brazil"), which shall be subject to being contributed on Oi under the industrial alliance between Oi and PT, based on the following methodologies:
 - ✓ Economic value calculated by the methodology of Discounted Cash Flow (DCF);
 - ✓ Trading Multiple valuation methodology.



Executive Summary

The Equity Value of PT Ex-Brazil ranges between BRL 5.3 billons and BRL 5.9 billons, based on the discounted cash flow methodology, the most appropriate according to Santander's understanding

Methodologies


- The preparation of the Valuation Report was based on the following methodologies and criteria:
 - Discounted Cash Flow (DCF);
 - Trading Multiples.
- We understand that the DCF methodology allows the analysis of future results from the Company's operations, being this the most appropriate methodology for determining the economic and financial value of the Contributed Assets
- The DCF took into consideration:
 - Business Plan for the 2014 2018 period (5 years), which was prepared and reviewed by the management and approved by the board of directors of the Company and its subsidiaries;
 - Public information on the market, the sector and comparable companies;
 - Nominal Euro discount rate of 9.11%;
 - Exchange rate Real/Euro in February 20, 2014 of 3.2628¹.





p.8

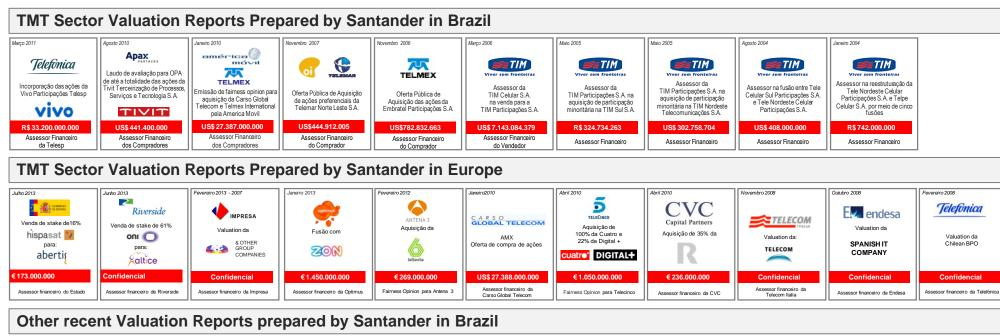
2. Santander Credentials



Santander Credentials

Santander, through its Corporate Finance division, has extensive experience in the market, acting as financial advisor in several transactions involving the preparation of Valuation Reports

 The internal approval process for Valuation Reports issued by Santander involves external legal advisors with the purpose of assisting in its review, discussion and approval by an internal committee composed by professionals from the Corporate Finance, Corporate Banking, Compliance and Legal Department, in which the main assumptions and methodologies are discussed and explained



Agosto 2013	Junho 2013	Fevereiro 2013	Dezembro 2012	Dezembro 2012	Junho 2012	Junho 2010	Abril 2010	Dezembro 2009	Dezembro 2009	Novembro 2009
Un PETROBRAS Venda de 20% do capital social votante da Companhia Energética Potiguar S. A. para a	Venda das ações na Brasil PCH, equivalentes a 49% das ações ordinárias, para a	Laudo de Avaliação da San Antonio Brasil (SAB) para a Petros no Processo de Incorporação da SAB pela Lupatech	Elaboração de Relatório de Avaliação da INVEPEN para PETROS	Braskem Faimess Opinion para a Braskem no âmbito da verda de 54,2% da Cetrel e 100,0% da UTA para a Foz do Brasil Cetrel C	G CAMARGO COMEA Laudo de Avaliação para a OPA de cancelamento de registro de companhia aberta e saída do Novo Mercado da CCDI – Camargo Conêa Desenvolv. Imobiliánio SA	Fusão entre Açúcar Guarani e Tereos International		Laudo de Avaliação da Usina Estreitopara a Tractebel Energia no Processo de Aquisição de 40,07% da Usina	BERTIN JBS Fusão entre Bertin e JBS, criando o maior produtor mundíal de proteina animal	USIMINAS U Fusão dos negócios de distribuição e centros de serviços de aço controlados pela Usiminas
R\$ 38.000.000	R\$650.000.000	Confidencial	Confidencial	R\$652.000.000	R\$ 210.372.311	R\$6.400.000.000	US\$ 2.695.000.000	R\$1.420.770.622	US\$14.645.693.183	Confidencial
Assessor Financeiro da Petrobras	Assessor Financeiro da Petrobras	Assessor Financeiro	Assessor Financeiro	Assessor Financeiro	Assessor Financeiro	Assessor Financeiro da Guarani	Assessor Financeiro	Assessor Financeiro	Assessor Financeiro da Bertin	Assessor Financeiro da Usiminas



de de

"Laudo

of the

a free translation

This document is

Information on the Professionals Responsible for the Valuation Report in Brazil

Flávio Tavares Valadão Managing Director, Head of Corporate Finance	 Flavio Valadão joined Santander in 2008 as Head of Corporate Finance for the Americas. Mr. Valadão joined the Corporate Finance team of Banco Real in 1998 and in 2006 was appointed Head of M&A for Latin America. Before joining Banco Real, worked for 8 years at Paribas Bank, originating and leading the advisory of several public offerings, privatizations and mergers and acquisitions projects in Latin America, mainly in the Energy & Resources, Water & Sanitation, Telecom, Transportation & Distribution of Gas and Financial Services.
	 BS in Electrical Engineering from the Escola de Engenharia Mauá and Masters in Electrical Engineering at the Université de Lille in France
Luis Enrique Devis Managing Director,	 Luis Enrique Devis joined Santander in 2007 and is currently responsible for Agribusiness, TMT, Healthcare and Industrial sector within the Corporate Finance team, as well as M&A in Brazil. Mr. Devis has 18 years of experience in mergers and acquisitions in Brazil and Latin America, having successfully completed over 50 transactions for a value of approximately \$ 90 billion. Prior to working at Santander, Mr. Devis worked for ABN AMRO with a focus on the TMT sector for Latin America, based in São Paulo, New York and Bogota. Previously, Mr. Devis worked at Morgan Stanley, Deutsche Morgan Grenfell and Corfivalle in Colombia.
Corporate Finance	 Mr. Devis holds a degree in Industrial Engineering from Universidad de los Andes and worked as a professor of corporate finance and Roman history at the Universidad de los Andes and the Colegio de Estudios Superiores de Administración - CESA. He is fluent in English, Portuguese, French and Spanish (native)
Bruno Lima VP, Corporate Finance	 Bruno Lima joined the Corporate Finance team at Santander in late 2009 with a focus on M&A. and since 2012, also started to work on the origination and execution of Equity Capital Markets transactions (IPOs and follow-ons). Previously, Bruno worked for three years as an analyst at BES Investimento in the Corporate Finance division (M&A). Prior to that he also worked as an intern in the Latam Risk Analysis Unit of Citigroup.
	 BS in Business Administration from the Fundação Getulio Vargas.
Gustavo Duarte Associate,	 Gustavo Duarte joined the team of Corporate Finance at Banco Santander in Brazil in 2013. Previously, Gustavo worked as associate in the Integra Associados Reestruturação Empresarial and as an analyst in the Corporate Development team at Banco Santander in Brazil. Gustavo Duarte is fluent in Portuguese and English.
Corporate Finance	 BS in Business Administration from the Fundação Getulio Vargas.



Information on the Professionals Responsible for the Valuation Report in Europe

Rodrigo Teixeira Executive Director, Corporate Finance	 Rodrigo Teixeira is the Executive Director of the M&A TMT team in Madrid, where he has been working for the last 6 years. The last transaction advised by Rodrigo was to Telefónica in the sale of a 40% stake in its operations in Central America; he was also involved in the IPO of O2 Germany, in the sale of telecom towers from Movistar to Abertis, incorporation of Teles and Vivo in Brazil, and Carso Global tender offer for AMX. Previously, Rodrigo worked for 5 years as Associate at Mercer Management Consulting, advising various clients, mostly in the TMT sector, but also Industrial, FMCG and FIG. Rodrigo worked in Brazil for 6 months on a project for a steel company in Minas Gerais. While at Mercer, Rodrigo worked in Portugal, Spain, France, the UK and Brazil Rodrigo holds a degree in Economics from Universidade Nova de Lisboa and has an International MBA from Instituto de Empresa Business School. He is a member of Beta Gamma Sigma Honor Society. Have proficiency in Portuguese, Spanish and English, and basic knowledge in French
Renato Alves VP,	 Part of the Spanish team of Santander Global Banking & Markets since July 2007, Renato is currently VP of the TMT team. Renato has over 12 years experience in Investment Banking, having previously worked for 5 years for CGD's investment bank. Renato worked on transactions involving clients such as Bain Capital, Schneider Electric, Telefónica, PT, RCS MediaGroup, Telecinco, Vocento, Impresa and Cofina, among others, on M&A, ECM and other financial advisory transactions.
Corporate Finance	 Mr. Alves holds a degree in Economics from Universidade Nova de Lisboa and also is a Chartered Financial Analyst (CFA) charter holder





3. Scope of the Valuation

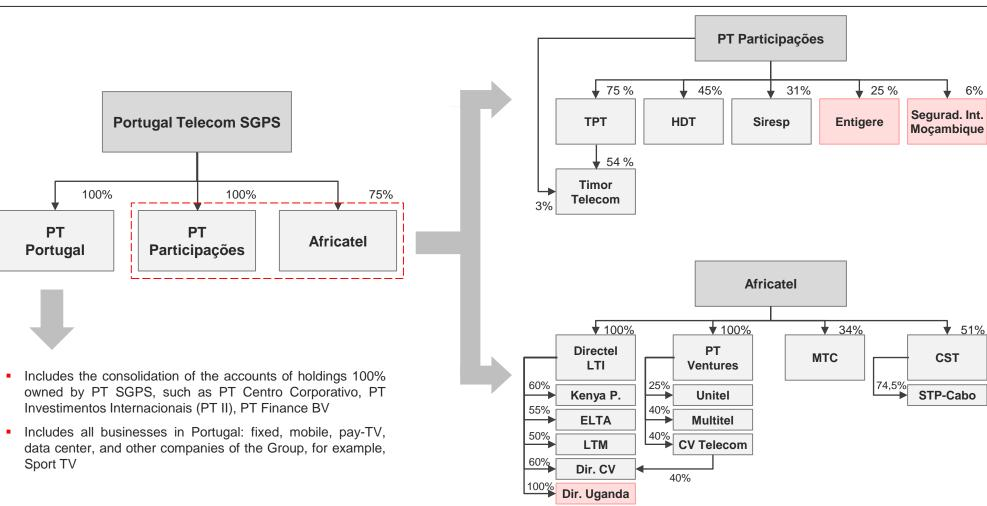


. data center, and other companies of the Group, for example, Sport TV

Scope of the Valuation

The scope of the valuation of this Report includes the assets and liabilities of Portugal Telecom that will be contributed to Oi (Contributed Assets / PT Ex-Brazil)

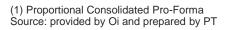
PT Ex-Brazil Structure





Scope of the Valuation (cont'd)

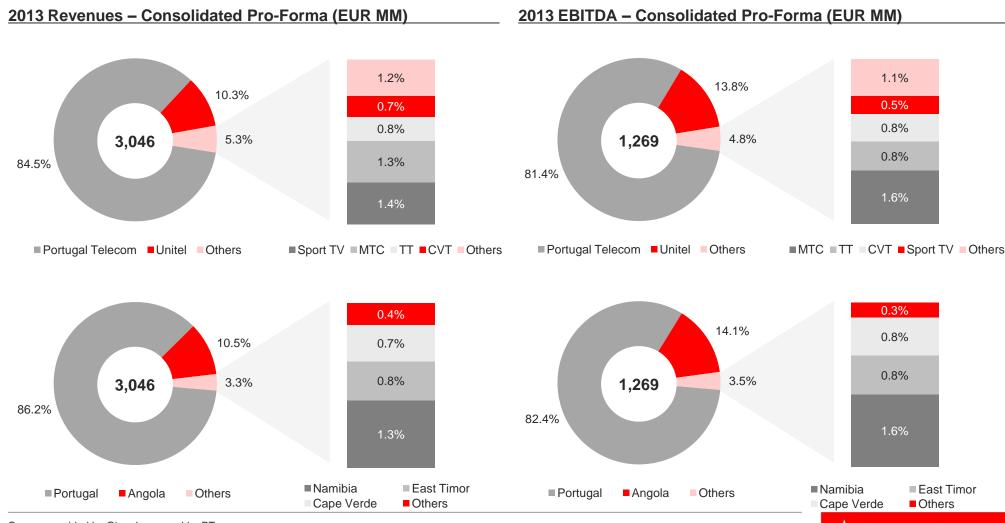
Company	Country	Interest (%)	Activities	2013 Sales ¹ (EUR MM)	2013 EBITDA ¹ (EUR MM)
PT Portugal				2,612	1,040
Portugal Telecom	Portugal	100.00%	Fixed and Mobile	2,571	1,033
Sport TV	Portugal	25.00%	TV Channel	41	7
PT Participações				38	18
TT - Timor Telecom	East Timor	44.17%	Fixed and Mobile	23	11
HDT - Hungaro Digitel	Hungary	44.62%	Satellite Data Transmission	3	1
Siresp	Portugal	30.55%	Network Operator	12	6
Africatel				394	212
Unitel	Angola	18.75%	Mobile	312	176
Multitel	Angola	30.00%	Communication Services	5	2
ELTA - Empresa Lista Telefónicas Angola	Angola	41.25%	Yellow Pages	3	1
CVT - Cabo Verde Telecom	Cape Verde	30.00%	Fixed and Mobile	21	10
DCV - Directel Cabo Verde	Cape Verde	57.00%	Yellow Pages	2	0
MTC - Mobile Telecommunications Limited	Namibia	25.50%	Mobile	41	20
CST - Companhia Santomense de Telecomunicações	São Tomé and Príncipe	38.25%	Fixed and Mobile	5	1
KPD - Kenya Postel Directories	Kenya	45.00%	Yellow Pages	3	0
LTM - Listas Telefónicas de Moçambique	Mozambique	37.50%	Yellow Pages	3	1





Financial Highlights of the Companies Being Valued

Portugal and Angola represent approximately 97% of the proportionally consolidated pro-forma revenues and EBITDA



Source: provided by Oi and prepared by PT

b.19 Portuguese) furnished by Banco Santander (Brasil) S.A. on February This document is a free translation of the "Laudo de Avaliação" (in

Santander

GLOBAL BANKING & MARKETS

Financial Statements of PT Ex-Brazil

Financial Statements of PT Ex-Brazil ncome Statement - Proportionally Consolidated Pro-For	ma	p.17
EUR MM	2012	2013
Dperational Revenue	3,188	3,046
Europe	2,771	2,627
Residential	701	712
Personal	612	561
Corporate & PME	869	759
Wholesale & Other	405	397
Sales	114	123
Other	71	74
Africa and East Timor	415	41
Mobile	365	366
Fixed	13	13
Other	37	38
Opex	(1,797)	(1,776
Wages&Salaries	(301)	(294
Direct Costs	(489)	(487
Commercial Costs	(359)	(371
Support Services	(203)	(209
Maintenance and Repairs	(118)	(112
Supplies and External Services	(228)	(210
Taxes and Provisions	(13)	(12
Other Operating Costs	(86)	(81
EBITDA	1,391	1,26
EBITDA Margin	43.6%	41.79
Source: provided by Oi and prepared by PT		A Contra los
		Santander GLOBAL BANKING & MARKETS



4. Valuation of PT Ex-Brazil



Valuation Methodologies

Description of valuation methodologies used in this valuation report

Methodology	Description and Information Used	Considerations
Discounted Cash Flow (DCF)	 Fundamental analysis based on long-term financial projections of the Company Analysis supported by long-term business plan prepared by the Company and approved by the Board of Directors 	 Reflects the best estimates of the Company's management as to the expected future financial performance of the Contributed Assets Capture prospects for long-term growth Identifies key value creation factors and allows to evaluate the sensitivity of each of these factors Projections may be affected by subjective considerations
Trading Multiples Valuation	 Valuation based on the implied multiples of comparable listed companies Market prices reflect investors' expectations about the future performance of the industry Multiples applied on historical results and/or projected by the Company 	 Simplest and widely used methodology Assumes that the company to be valued presents growth prospects, operating efficiency, capital cost, etc. similar to the selected comparable companies Difficulty to obtain truly comparable companies

Santander favored the discounted cash flows methodology for believing that this is the one that best captures the future performance of PT Ex-Brazil, in line with best estimates of the management of the Company



4. Valuation of PT Ex-Brazil

Discounted Cash Flow



-

b.20

This document is a free translation of the "Laudo de Avaliação" (in Portuguese) furnished by Banco Santander (Brasil) S.A. on February

Assets Valued by the Discounted Cash Flow Methodology

Operations of PT Ex-Brazil Valued by the Discounted Cash Flow Methodology

For the DCF analysis, Santander used financial projections for each of the operations of the Contributed Assets in proportionally to the stake held by the Company

b.21 12 21, 2014

on February

S.A.

(Brasil)

Avaliação" (in Portuguese) furnished by Banco Santander

qe

"Laudo

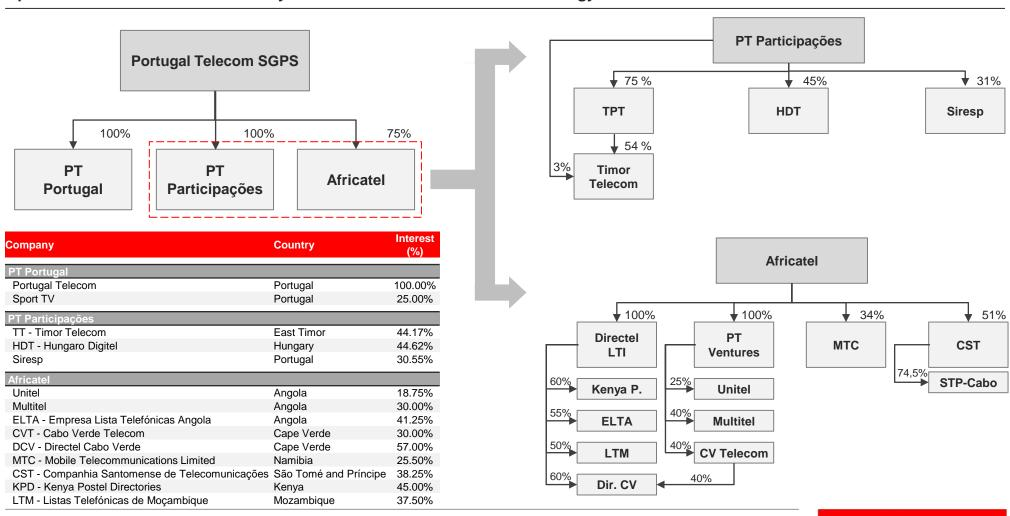
of the

This document is a free translation

Santander

GLOBAL BANKING & MARKETS

~



Source: provided by Oi and prepared by PT

Valuation by the Discounted Cash Flow Methodology

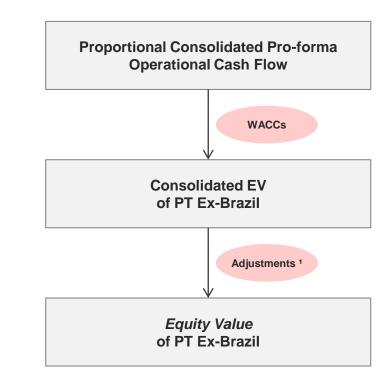
Overview of the valuation methodology

Description

- The DCF methodology consists in calculating the value of a company as the present value of its future free cash flows, discounted at a rate that represents its weighted average cost of capital
- For the DCF analysis, Santander used financial projections for each operation of PT Ex-Brazil:
 - The free cash flows to the firm were obtained from the business plan ("Business Plan") prepared by the Company and provided by the Contracting Party for the period between 2014 and 2018
 - The Business Plan is based on the proportional consolidation of annual cash flows projected for each of the major business units, according to the table shown on the previous page
 - The assumptions adopted in the Business Plan of the Company were discussed with its executives
- To calculate the midpoint of the valuation, a specific discount rate (weighted average cost of capital - "WACC"), in nominal Euros, was calculated to each country where the Company has operations, based on market parameters and derivates from comparable companies
- The cash flows were discounted to the base date of December 31, 2013

Cash Flows Being Valued

- For the DCF valuation we consolidated the projections provided in the Company's Business Plan
- Each asset was valued proportionally to the stake held by the Company, considering a specific discount rate





21, 2014

p.22

Discount Rate - WACC

WACC in nominal Euros, calculated for each country where PT Ex-Brazil operates

		EUR	OPE			AFR	ICA & EAS	ST TIMOR			
		Portugal	Hungary	Angola	Namibia	Cape Verde	East Timor	São Tomé and Príncipe	Kenya	Mozambique	
Cost of Equity (Ke)											
Risk free rate	[%]	1.6%	1.6%	1.6%	1.6%	1.6%	1.6%	1.6%	1.6%	1.6%	- Average return (last 24 months) of the 10-year Germa
Market risk premium	[%]	6.7%	6.7%	6.7%	6.7%	6.7%	6.7%	6.7%	6.7%	6.7%	- Spread between the return on the S&P-500 and the return bonds of the US government (1926 to 2012)
Unlevered Beta	[unit]	0.61	0.61	0.98	0.98	0.98	0.98	0.98	0.98	0.98	- Average of the unlevered betas of comparable comp
₋everage (D/E)	[%]	52.5%	52.5%	5.2%	5.2%	5.2%	5.2%	5.2%	5.2%	5.2%	- Average leverage of comparable companies
₋everage (D/D+E)	[%]	34.4%	34.4%	5.0%	5.0%	5.0%	5.0%	5.0%	5.0%	5.0%	
Taxes	[%]	26.7%	11.9%	35.0%	33.0%	25.0%	10.0%	25.0%	30.0%	32.0%	- Local income tax rate for legal entities
_evered Beta	[%]	0.84	0.89	1.02	1.02	1.02	1.03	1.02	1.02	1.02	
Country risk premium	[%]	3.6%	3.8%	5.4%	3.3%	8.3%	11.3%	5.4%	6.8%	6.8%	 Average spread based on sovereign bonds and adjust volatility of equity markets in emerging countries
(e	[%]	10.8%	11.3%	13.8%	11.7%	16.7%	19.7%	13.8%	15.2%	15.2%	
Cost of Debt (Kd)											
EuroSwap 10-year	[%]	1.9%	1.9%	1.9%	1.9%	1.9%	1.9%	1.9%	1.9%	1.9%	- Average return (last 24 months) of the 10-year EuroS
Spread - Portugal Telecom	[%]	2.5%	2.5%	6.5%	6.5%	6.5%	6.5%	6.5%	6.5%	6.5%	- Estimated spread for long-term securities issued by F and by subsidiaries in Africa
Gross cost of debt	[%]	4.4%	4.4%	8.4%	8.4%	8.4%	8.4%	8.4%	8.4%	8.4%	
Taxes	[%]	26.7%	11.9%	35.0%	33.0%	25.0%	10.0%	25.0%	30.0%	32.0%	- Local income tax rate for legal entities
۲d	[%]	3.2%	3.9%	5.5%	5.6%	6.3%	7.6%	6.3%	5.9%	5.7%	
Capital Structure											
Leverage (D/E)	[%]	52.5%	52.5%	5.2%	5.2%	5.2%	5.2%	5.2%	5.2%	5.2%	- Average leverage of comparable companies
E/(D+E)	[%]	65.6%	65.6%	95.0%	95.0%	95.0%	95.0%	95.0%	95.0%	95.0%	
D / (D+E)	[%]	34.4%	34.4%	5.0%	5.0%	5.0%	5.0%	5.0%	5.0%	5.0%	
WACC	[%]	8.2%	8.7%	13.4%	11.4%	16.2%	19.1%	13.5%	14.7%	14.7%	
Stake in Total EBITDA 13'	[%]	82,4%	0,1%	14,1%	1,6%	0,8%	0,8%	0,1%	0,0%	0,1%	
Stake in Total OCF 13 ¹	[%]	80,4%	0,1%	16,0%	1,7%	0,9%	0,6%	0,0%	0,1%	0,2%	



Santander

GLOBAL BANKING & MARKETS

Main Assumptions Considered in DCF Valuation

Macroeconomic assumptio							
	115						
lacroeconomic Assumptions							
	2013	2014	2015	2016	2017	2018	Perp.
nflation							
urope	1.5%	1.5%	1.4%	1.5%	1.5%	1.5%	1.5%
ortugal	0.7%	1.0%	1.5%	1.5%	1.5%	1.5%	1.5%
JSA	1.4%	1.5%	1.8%	2.0%	2.0%	2.0%	2.0%
Angola	9.2%	8.5%	7.7%	7.2%	7.2%	7.2%	7.2%
Namibia	6.4%	6.3%	5.9%	5.7%	5.7%	5.7%	5.7%
Cape Verde	3.3%	2.7%	2.8%	2.5%	2.5%	2.5%	2.5%
East Timor	10.6%	9.5%	8.1%	7.1%	7.1%	7.1%	7.1%
São Tomé and Príncipe	8.6%	7.5%	5.0%	3.5%	3.5%	3.5%	3.5%
Hungary	2.4%	3.0%	3.0%	3.0%	3.0%	3.0%	3.0%
Kenya	5.4%	5.0%	5.0%	5.0%	5.0%	5.0%	5.0%
Mozambique	5.5%	5.6%	5.6%	5.6%	5.6%	5.6%	5.6%
Conversion Rate for EUR							
EUR	1.00	1.00	1.00	1.00	1.00	1.00	1.00
USD	1.33	1.33	1.33	1.34	1.35	1.35	1.36
NAD	12.82	13.42	14.02	14.59	15.18	15.80	16.45
CVE	110.27	110.27	110.27	110.27	110.27	110.27	110.27
KES	114.42	118.40	122.57	126.78	131.14	135.65	140.32
MZN	40.04	41.68	43.40	45.15	46.96	48.86	50.82
HUF	296.84	301.32	305.99	310.48	315.03	319.66	324.35
STD	24,500.00	24,500.00	24,500.00	24,500.00	24,500.00	24,500.00	24,500.00
Taxes							
Portugal	25.0%	29.5%	27.5%	25.5%	25.5%	25.5%	25.5%
Angola	35.0%	35.0%	35.0%	35.0%	35.0%	35.0%	35.0%
Namibia	33.0%	33.0%	33.0%	33.0%	33.0%	33.0%	33.0%
Cape Verde	25.0%	25.0%	25.0%	25.0%	25.0%	25.0%	25.09
East Timor	10.0%	10.0%	10.0%	10.0%	10.0%	10.0%	10.09
São Tomé and Príncipe	25.0%	25.0%	25.0%	25.0%	25.0%	25.0%	25.0
Hungary	10.0%	10.0%	10.0%	11.9%	11.9%	11.9%	12.1
Kenya	30.0%	30.0%	30.0%	30.0%	30.0%	30.0%	30.0
Mozambique	32.0%	32.0%	32.0%	32.0%	32.0%	32.0%	32.09



b.27, 2014

This document is

Source: IMF, KPMG, E&Y, PwC and Deloitte

Main Assumptions Considered in DCF Valuation (cont'd)

Jnits	2012	2013	2014	2015	2016	2017	2018	CAGR 13-18	Unidade	2012	2013	2014	2015	2016	2017	2018	CAGR 13-1
PT Portugal									CVT (Cape Verde)								
Clients ('000)								1	Fixed								1
Residential	3,841	3,893	3,894	3,804	3,744	3,770	3,795		Subscribers ('000)	72.3	68.2	65.0			65.3	65.9	-0.7
Personal	5,978	6,173	6,238	6,237	6,353	6,405	6,426		Avg ARPU/mth (CVE)	4,320	4,278	4,428	4,582	4,708	4,804	4,861	2.6
Corporate & PME	2,532	2,555	2,615	2,663	2,676	2,691	2,714	1.2%	Mobile								I.
Avg ARPU/mth (EUR)								I.	Subscribers ('000)	316.0	343.4	377.2			411.8	420.8	4.19
Residential	31.6	31.8	32.0	32.6	33.2	33.6	33.7	1.2%	Avg ARPU/mth (CVE)	920	861	794	753	728	715	711	-3.80
Personal	8.7	7.6	7.2	7.1	6.9	6.8	6.9		DCV (Cape Verde)								
Corporate & PME	28.6	24.7	22.0	20.6	19.7	19.2	18.7	-5.4%	Advertisers	2,210	2,301	2,547	2,735	-	2,859	2,886	4.6
<u>HDT (Hungary)</u>									Avg ARPA/year (CVE)	94,735	172,245	232,965	256,262	269,075	279,838	288,233	10.89
Clients ('000)	4,117.5	4,086.5	3,942.5	3,795.7	3,757.3	3,766.7	3,795.0	-1.5%	MTC (Namibia)								
Avg ARPU/mth (HUF)	82.0	135.8	145.0	146.2	150.3	155.2	161.1	3.5%	Mobile								1
<u>Unitel (Angola)</u>									Subscribers ('000)	2,048	2,204	2,304	2,384	-	2,511	2,561	3.0
Mobile								I.	Avg ARPU/mth (NAD)	73.9	74.7	76.3	77.9	79.2	80.3	81.0	1.6
Subscribers ('000)	8,217	9,442	10,316	11,064	12,001	13,233	14,529		CST (São Tomé and Prí	ncipe)							
Avg ARPU/mth (USD)	19.8	18.4	17.9	17.7	17.7	17.5	17.2	-1.3%	Fixed								l.
<u> Multitel (Angola)</u>									Subscribers ('000)	8.0	7.5	6.4	6.0		6.2	6.3	
Clients ('000)	1,158.0	1,456.0	1,734.0	1,955.1	2,144.1	2,310.4	2,435.4	10.8%	Avg ARPU/mth (STD)	760,765	749,969	780,085	745,204	733,655	739,536	753,928	0.1
Avg ARPU/mth (USD)	1,424.6	1,367.2	1,337.5	1,346.2	1,384.2	1,388.3	1,414.1	0.7%	Mobile								l.
ELTA (Angola)									Subscribers ('000)	118.6	124.8	128.1	129.5		135.9	140.9	2.4
Advertisers	3,392	3,446	3,628	3,792	3,900	3,976	4,024		Avg ARPU/mth (STD)	148,974.1	149,429.4	138,802.5	130,390.4	123,097.2 1	116,676.4	110,584.2	-5.8
Avg ARPA/year (USD)	3,149	3,100	3,099	3,086	3,072	3,054	3,045	-0.4%	TT (East Timor)								
KPD (Kenya)									Fixed								l.
Advertisers	6,158	5,135	4,975	5,028	5,095	5,164	5,223	0.3%	Subscribers ('000)	3.1	3.5	3.8			4.1	4.2	
Avg ARPA/year (KES)	126,707	127,270	118,429	113,289	109,593	107,693	106,683	-3.5%	Avg ARPU/mth (USD)	148	163	160	173	193	206	219	6.1
LTM (Mozambique)									Mobile								l.
• • •	5,972	6,055	6,313	6,650	6,897	7,068	7,166		Subscribers ('000)	615.6	627.2	625.4	630.3		680.4	715.8	
Advertisers Avg ARPA/year (MZN)	51,883	50,911	50,501	49,931	49,170	48,193	47,053	-1.6%	Avg ARPU/mth (USD)	9.3	8.2	7.3	7.1	6.8	6.6	6.3	-5.0



b.22, 2014

Discounted Cash Flow of PT Ex-Brazil

The Enterprise Value of PT Ex-Brazil based on the DCF methodology was valued at EUR 8.4 billion

PT Ex-Brazil								
EUR millions	2012	2013	2014	2015	2016	2017	2018	Perp.
							1	
NetRevenue	3,186.1	3,045.6	2,923.5	2,898.0	2,921.8	2,958.6	3,001.4	3,046.7
Opex	(1,795.5)	(1,775.9)	(1,721.8)	(1,667.8)	(1,645.4)	(1,655.8)	(1,672.8)	(1,698.0)
EBITDA	1,390.7	1,269.7	1,201.7	1,230.2	1,276.3	1,302.7	1,328.7	1,348.7
Depreciation	(756.1)	(712.8)	(676.5)	(634.5)	(575.8)	(520.1)	(475.3)	(482.5)
EBIT	634.5	556.9	525.2	595.7	700.5	782.7	853.4	866.2
(-) Taxes			(162.5)	(175.8)	(194.5)	(216.5)	(235.5)	(239.0)
(+) Depreciation			676.5	634.5	575.8	520.1	475.3	482.5
(-) Capex			(460.5)	(386.5)	(378.3)	(371.4)	(368.2)	(482.5)
(-) Changes in Working Capital			34.0	13.6	9.8	9.8	11.4	-
(+) Non-cash items			0.7	1.5	1.5	1.5	1.5	1.5
FCFF			613.4	683.0	714.8	726.1	737.8	628.7
Discount Factor			1.04	1.14	1.24	1.36	1.48	1.48
PVFCFF			587.2	599.3	574.8	535.1	498.3	5,584.2

Proportional Consolidated EV	8,378.9	100.0%
Present Value of the Perpetuity	5,584,2	66.6%
Present Value of the Projected Flo	2,794.7	33.4%
Perpetuity Growth	1.51%	
Implied WACC	9.11%	

Implied Multiples Analysis	2013	2014
EV/EBITDA	6.6X	7.0X

- The cash flow presented above is the proportional consolidation of cash flows for each of the operations, converted to Euro
- The Enterprise Value of PT Ex-Brazil was calculated from the present value of the cash flows of each of the operations (sum of the parts). Based on this value and on the consolidated cash flow, the implied WACC for PT Ex-Brazil was calculated
- The perpetuity considers the assumption that, in the long run, the WACC is equal to the ROIC, thus
 the growth rate does not create value. In this sense, it was considered the maintenance of the
 invested capital (Depreciation = Investment in CAPEX and Working Capital) and constant cash flows
 in real terms (Inflation = g)
- Taking into account that the disputes between the shareholders of Unitel have caused constant delays in the payment of dividends to PT, an 18 months delay was applied over the cash flows generated by Unitel. This adjustment impacts the implied WACC of PT Ex-Brazil



b.29 Portuguese) furnished by Banco Santander (Brasil) S.A. on February

Equity Value of PT Ex-Brazil

Performing all necessary adjustments of net debt, post retirement benefits, companies not considered on the DCF and other contingencies, the equity value of PT Ex-Brazil was valued at BRL 5.3~5.9 billion

Summary of PT Ex-Brazil Valuation		
Proportionally Consolidated EV	8,378.9	
(-) Proportional net debt adjusted for minority interests	(6,097.1)	Pro-forma net debt of PT Ex-Brazil on 12/31/2013 ¹
(-) Post Retirement Benefits post-tax	(774.9)	2 Present value of the post retirement benefits' cash flow ²
(+) Companies not considered in the DCF and valued at book value	21.4	3 Companies not considered in the DCF and valued at book value
(-) Other adjustments	180.5	4 Other adjustments ³
Equity Value (EUR MM)	1,708.7	
FX BRL/EUR (02/20/2014) ⁴	3.2628	
Equity Value (BRL MM)	5,575.1	

Range of Values	Bottom Range (-5%)	Midpoint	Top Range (+5%)	
Equity Value (EUR MM)	1,623.3	1,708.7	1,794.1	
Equity Value (BRL MM)	5,296.4	5,575.1	5,853.9	

Based on the Business Plan of the Company, Santander evaluated the Equity Value of PT Ex-Brazil between BRL 5.3 billion and BRL 5.9 billion using the Discounted Cash Flow methodology

Pro-forma net debt reported by the Company

(2) Details in the appendix

(3) Compensation relative to the early termination of wireline concession agreement, dividends payable by Unitel to PT (prior to 2013), and amount to be paid for the acquisition of 25% of Sport TV (under approval) (4) Average of closing bid and ask FX rates published by Bacen (PTAX-800)



4. Valuation of PT Ex-Brazil

Trading Multiples



b.28

This document is a free translation of the "Laudo de Avaliação" (in Portuguese) furnished by Banco Santander (Brasil) S.A. on February

Trading Multiples: Europe

Benchmarking key financial indicators and multiples of selected comparable companies

Company	0 sum trai	Mkt Cap (EUR MM)	Sales Growth			EBITDA Margin			Capex / Sales		
Company	Country		2012	2013E	2014E	2012	2013E	2014E	2012	2013E	2014E
KPN Adjusted	Netherlands	11,397	(4.7%)	(32.0%)	(4.2%)	36.5%	34.1%	33.4%	14.3%	15.5%	17.1%
British Telecom ¹	🌐 Britain	37,326	(5.5%)	0.1%	(0.1%)	32.6%	33.2%	34.3%	13.6%	13.1%	13.5%
Belgacom	🌔 Belgium	7,185	0.8%	(1.2%)	(1.0%)	27.8%	26.8%	26.0%	12.0%	14.0%	13.0%
Telekom Austria	📮 Austria	3,012	(2.8%)	(3.0%)	(1.8%)	33.6%	30.8%	31.1%	16.8%	16.7%	16.7%
Elisa	🍚 Finland	3,310	1.5%	0.1%	1.0%	32.2%	32.4%	33.3%	12.2%	14.2%	12.9%
TDC	🛟 Denmark	5,582	(0.7%)	(5.1%)	(2.9%)	39.9%	40.1%	40.5%	9.8%	14.4%	15.3%
OTE	ig Greece	5,835	(7.1%)	(14.3%)	(4.3%)	33.1%	32.7%	36.3%	11.8%	14.0%	13.6%
Swisscom	🜍 Switzerland	21,305	(0.7%)	0.6%	0.2%	36.9%	37.4%	37.6%	22.5%	20.9%	20.6%
Telecom Italia	🕕 Italy	15,290	(1.5%)	(10.5%)	(11.3%)	39.5%	39.4%	40.1%	10.8%	18.1%	18.3%
Average			(2.3%)	(7.3%)	(2.7%)	34.7%	34.1%	34.7%	13.8%	15.7%	15.6%
		EV	EV / Sales			EV / EBITDA			EV / OCF ²		
Company	Country	(EUR MM)	2012	2013E	2014E	2012	2013E	2014E	2012	2013E	2014E
KPN Adjusted	Netherlands	12,743	1.0X	1.5X	1.6X	2.8X	4.4X	4.7X	4.6X	8.1X	9.6X
British Telecom ¹	🏶 Britain	46,811	2.1X	2.1X	2.1X	6.5X	6.4X	6.2X	11.2X	10.6X	10.2X
Belgacom	🌔 Belgium	9,177	1.4X	1.4X	1.5X	5.1X	5.4X	5.6X	9.1X	11.3X	11.3X
Telekom Austria	🥥 Austria	6,343	1.5X	1.5X	1.5X	4.4X	4.9X	5.0X	8.7X	10.7X	10.7X
Elisa	🍚 Finland	4,260	2.7X	2.7X	2.7X	8.5X	8.5X	8.1X	13.7X	15.1X	13.3X
TDC	🛟 Denmark	8,573	2.4X	2.6X	2.7X	6.1X	6.4X	6.6X	8.2X	10.0X	10.5X
OTE	🕒 Greece	7,889	1.7X	2.0X	2.1X	5.1X	6.0X	5.7X	7.9X	10.5X	9.0X
Swisscom	🜍 Switzerland	27,814	3.0X	3.0X	3.0X	8.1X	7.9X	7.9X	20.7X	18.0X	17.4X
Telecom Italia	🚺 Italy	49,222	1.7X	1.9X	2.1X	4.2X	4.7X	5.2X	5.8X	8.7X	9.6X
Average			2.0X	2.1X	2.1X	5.7X	6.1X	6.1X	10.0X	11.5X	11.3X
Most Comparable Peers	Average ³		2.4X	2.5X	2.5X	7.1X	7.1X	7.0X	11.0X	11.9X	11.4X

(1) Value of the year "n" corresponds to the value of "n +1", once the fiscal year ends in March

(2) OCF = EBITDA (-) Capex

(3) Most comparable peers average include peers with more than 80% sales and EBITDA from domestic operations and no key controlling shareholder (with more than 25% interest). Also excludes companies under corporate activity

Source: Bloomberg on 02/10/2014. Comparable's selection: fixed or mobile telecom companies in Europe, excluding companies with more than 50% of EBITDA outside the country of origin



Trading Multiples: Africa and East Timor

Benchmarking key financial indicators and multiples of selected comparable companies

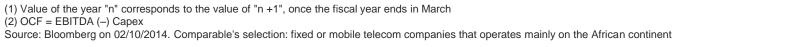
Company	Country	Mkt Cap (EUR MM)	Sales Growth			EBITDA Margin			Capex / Sales		
Company	country		2012	2013E	2014E	2012	2013E	2014E	2012	2013E	2014E
MTN	🅪 South Africa	24,338	10.9%	0.8%	10.1%	42.6%	43.0%	43.3%	16.7%	19.3%	16.3%
Vodacom ¹	🈂 South Africa	11,637	4.5%	8.6%	6.8%	36.4%	36.9%	37.2%	11.1%	12.7%	13.9%
Maroc Telecom	Gereco intervention in the second sec	7,592	(3.2%)	(3.5%)	0.2%	53.2%	57.1%	57.0%	17.1%	18.3%	17.7%
Safaricom ¹	💮 Kenya	4,030	16.2%	15.3%	12.1%	38.6%	41.5%	41.5%	20.0%	18.8%	17.3%
Average			7.1%	5.3%	7.3%	42.7%	44.6%	44.7%	16.2%	17.3%	16.3%
Company	Country	EV	EV / Sales		EV / EBITDA			EV / OCF ²			
	Country	(EUR MM)	2012	2013E	2014E	2012	2013E	2014E	2012	2013E	2014E
MTN	💫 South Africa	25,721	2.9X	2.8X	2.6X	6.7X	6.6X	6.0X	11.1X	12.0X	9.6X
Vodacom ¹	🧼 South Africa	12,360	2.7X	2.5X	2.3X	7.3X	6.7X	6.2X	10.5X	10.2X	9.9X
Maroc Telecom	Morocco	8,819	3.3X	3.4X	3.4X	6.2X	6.0X	6.0X	9.2X	8.9X	8.7X
Safaricom ¹	💮 Kenya	3,963	3.7X	3.2X	2.9X	9.7X	7.8X	7.0X	20.1X	14.3X	11.9X
Average			3.1X	3.0X	2.8X	7.5X	6.8X	6.3X	12.7X	(11.3X)	(10.0X)

1

Santander

GLOBAL BANKING & MARKETS

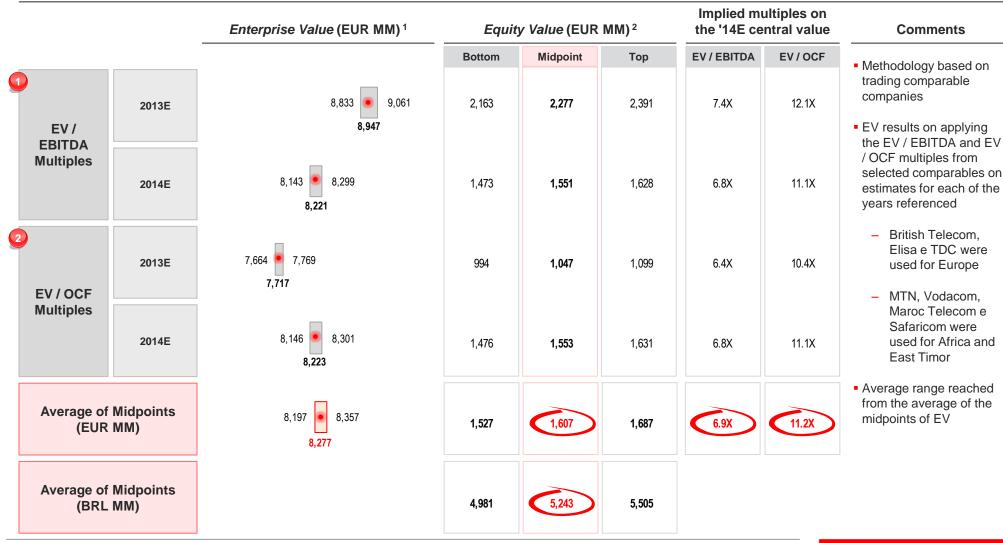
b.30



Summary of Trading Multiples Valuation

Results of the use of trading multiples on the valuation of PT Ex-Brazil

Referencias de avaliação



(1) Equity Value range built by applying variations of + / - 5% on the Equity Value derived from the midpoint of EV / EBITDA and EV / OCF multiples valuation (2) Considers a total adjustment from Enterprise Value to Equity Value of EUR 6,670 million



b.35

5. Appendix

a) Weighted Average Cost of Capital (WACC)



Discounted Cash Flow (cont'd) Cost of Equity (Ke)

Description

- The WACC is determined as the weighted average of a company's costs of equity and debt
- Such costs are weighted by the respective proportion of equity and debt in the Company's capital structure, according to the following formula:
- We estimate the WACC of the Company by geography, reflecting the country risk, the cost of debt and borrowing capacity in order to determine an optimal capital structure

WACC =
$$\left(\frac{E}{D+E}\right) \times Ke + \left(\frac{D}{D+E}\right) \times Ke$$

D: Net Debt AmountE: Equity AmountKe: Cost of EquityKd: Cost of Debt

• Our calculations of cost of equity are derived from the CAPM formula:

 $Ke = Rf + \beta \times (Rm - Rf) + Z$

Ke : Cost of Equity
Rf : Risk Free Rate
Rm – Rf : Market Risk Premium
ß : Estimated beta for the non-diversifiable risk of a company measured by the correlation of its return versus market return
Z : County Risk



Discounted Cash Flow (cont'd) Risk Free Rate (Rf)

Description

- We believe the yield of the German government bond is the best estimate for the risk-free rate of return in Euros. We use the 10-year German Treasury Bond because:
 - It is a fixed income security whose long-term yield reflects investors' expectations about future expected returns
 - The 10-year Bond, unlike short-term rates, it is not used as an instrument of monetary policy
- Reference date: 02/10/2014

Return of the German Bond – 10 years (%)





Santander

GLOBAL BANKING & MARKETS

~

Discounted Cash Flow (cont'd) Country Risk (Z)

Description

- To determine the Country Risk Premium, we use as a base the rating calculated by independent agencies (Moody's and S&P) to sovereign bonds issued by each of the countries
- Based on the rating, the incremental return required by investors compared to sovereign bonds issued by countries with "risk free" profile (AAA rating) is determined
- In case of emerging countries, a volatility index is applied over the spread of sovereign risk. This volatility index is calculated from the ratio of [Standard Deviation of the Equities Market / Standard Deviation of Sovereign Bonds]. This index in emerging countries is approximately 1.5x
- This spread is the best representation of the perceived risk of the international investor community on any given date. This
 assumption is aligned with the fact that the cost of capital of a company should reflect, at any time, the opportunity cost of the investor
 to invest in assets with similar risk
- Source: Country Default Spreads and Risk Premiums, January 2013 Damodaran, Aswath

	Portugal	Hungary	Angola	Namibia	Cape Verde	East Timor	São Tomé and Príncipe ²	Kenya	Mozambique
Moody's Sovereign Rating	Ba3	Ba1	Ba3	Baa3	n.a.	n.a.	n.a.	B1	B1
S&P Sovereign Rating	BB	BB	BB-	n.a.	В	n.a.	n.a.	B+	B+
Country Default Spread (%)	3.6%	2.5%	3.6%	2.2%	5.5%	7.5%	3.6%	4.5%	4.5%
Volatility index for Equity Markets on Emerging Countries	1.0x	1.5x	1.5x	1.5x	1.5x	1.5x	1.5x	1.5x	1.5x
Country Risk Premium (%)	3.6%	3.8%	5.4%	3.3%	8.3%	11.3%	5.4%	6.8%	6.8%

Country Risk Premium (%)

Moody's and S&P do not publish a rating for East Timor. Considering the risk rating published by EKN of 6 (7), we assume the equivalent spread of Caa1 by Moody's (2) Moody's and S&P do not publish a rating for São Tomé and Príncipe. We assumed the same rating as Angola Source: Country Default Spreads and Risk Premiums, January 2013 – Damodaran, Aswath



p.36

Discounted Cash Flow (cont'd) Market Risk Premium (Rm – Rf)

Description

- The Market Risk Premium refers to the additional return required by investors to compensate for the higher risk involved in equities vis-à-vis investments in US Treasury bonds (risk free investment)
- An estimate of the Market Risk Premium is the historical average of the spread between the return of the Standard & Poors 500 index (S&P-500) and the return on long-term bonds of the US government during the period between 1926 and 2012
- We prefer a historical approach rather than predictions of future behavior, since we do not believe that the Market Risk Premium is
 predictable beyond a period of three to four years. As the Market Risk Premium presents a random behavior, historical information are
 considered the best estimates of the future
- We use historical data since 1926 because:
 - This period reflects events that impacted the economic environment, such as wars, depressions and "booms", which would not be reflected if we use shorter periods
 - Variations in the risk premium are random. Thus, using historical long-term data is considered the best way to estimate the future behavior
- We used Market Risk Premium of 6.70% (arithmetic average of the period 1926-2012, source: lbbotson)



Discounted Cash Flow (cont'd) Beta definition (β)

Description

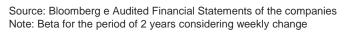
- Beta measures the market risk / systematic risk / non-diversifiable risk. It is a coefficient that attempts to indicate to what extent the
 volatility of a company's share price may be explained by the volatility in the market portfolio
- It is calculated through a linear regression between the series of variations in the share price and the series of variations in the market portfolio (Index)
- Beta is composed of operational and financial risk. In order to factor the operational risk of the business, the "full" beta (B_L) is unlevered based on the selected companies debt/equity structure and income tax
- The average unlevered beta (
 ⁶
 ⁰
 ¹
 ¹

 $\beta_U = \beta_L / [1+(1 - Tax Rate)^*(Debt/Equity)]$

 $\beta_L = \beta_U * [1+(1 - Tax Rate)*(Debt/Equity)]$



diverse sample u	iniverse (9 and 4 compa	anies)				
Comparables	Country	Market Cap	Net Debt	ND / Equity		eta
		Local Currency	Local Currency		Levered	Unlevered
Europe		·····,	, , , , , , , , , , , , , , , , , , ,			
KPN	Netherlands	11,602	9,718	83.8%	1.06	0.65
British Telecom	Britain	31,015	7,881	25.4%	0.83	0.70
Belgacom	Belgium	7,078	1,801	25.4%	0.72	0.61
Telekom Austria	Austria	2,880	3,329	115.6%	1.02	0.54
Elisa	Finland	3,240	949	29.3%	0.76	0.63
TDC	Denmark	41,047	22,317	54.4%	0.57	0.40
OTE	Greece	5,724	1,660	29.0%	1.07	0.87
Swisscom	Switzerland	25,953	7,940	30.6%	0.73	0.59
Telecom Italia	Italy	15,554	30,572	196.6%	1.08	0.46
Average				65.6%	0.87	0.61
Africa and East Tim	nor					
MTN	South Africa	372,783	16,732	4.5%	1.05	1.02
Vodacom (Cal.)	South Africa	178,182	10,432	5.9%	0.74	0.72
Maroc Telecom	Morocco	85,272	9,596	11.3%	1.18	1.09
Safaricom (Cal.)	Kenya	474,529	-7,809	-1.6%	1.10	1.10
Average				5.0%	1.02	0.98



Discounted Cash Flow (cont'd) Beta calculation (β)

Description

• Santander believes that the most appropriate methodology to determine the non-diversifiable risk of the Company is to use the Beta of comparable companies that operate in the telecoms market in selected geographies, since, in the opinion of the appraiser, (i) these companies are those that better reflect the characteristics and particularities of operating market of PT ex-Brazil and represent a sufficiently relevant and

b.38 on February This document is a free translation of the "Laudo de Avaliação" (in Portuguese) furnished by Banco Santander

Santander

GLOBAL BANKING & MARKETS

~

5. Appendix

b) Supporting Information to DCF Valuation



Post Retirement Benefits

	Cash Flows Bro Tax	Ceeh Flows Bost Tax		Cash Flows Bro Tax	Cash Flows Rost 7
Year	Cash Flows Pre-Tax (EUR Thousand)	Cash Flows Post-Tax (EUR Thousand)	Year	Cash Flows Pre-Tax (EUR Thousand)	Cash Flows Post-T (EUR Thousand)
2013	188,127	128,867	2035	553	412
2014	202,839	143,001	2036	488	364
2015	191,564	138,884	2037	398	296
2016	172,291	128,357	2038	366	273
2017	141,920	105,730	2039	347	258
2018	128,484	95,721	2040	332	248
2019	111,710	83,224	2041	304	227
2020	100,055	74,541	2042	295	220
2021	88,515	65,944	2043	232	173
2022	77,855	58,002	2044	214	160
2023	66,334	49,419	2045	165	123
2024	56,539	42,122	2046	132	98
2025	50,901	37,921	2047	146	109
2026	45,145	33,633	2048	142	106
2027	40,964	30,518	2049	126	94
2028	35,599	26,521	2050	143	106
2029	26,276	19,576	2051	119	89
2030	5,770	4,298	2052	78	58
2031	1,268	945	2053	64	48
2032	862	642	2054	17	13
2033	772	575	2055	7	5
2034	728	543			

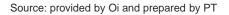
Minority Stake Valued at Book Value

Companies not considered in the DCF and valued at book value

PT Portugal	Country	Shareholders	PT's Stake	Book Value (EUR mm)
ADRAL	Portugal	PTC	1.00%	0.1
APOR	Portugal	PT	1.37%	0.0
Auto Sapo Venda Já	Portugal	PTC	50.00%	0.2
BROADNET	Portugal	PT	21.27%	0.0
Caixanet	Portugal	PTC e PT SI	15.00%	0.1
Capital Criativo	Portugal	PTC	20.00%	0.1
CoimbraVita	Portugal	PTC e PT Inovação	4.48%	0.0
Eurescom	Germany	PT	2.46%	0.0
Fibroglobal	Portugal	PTC	5.00%	10.6
IEP	Portugal	PTC	32.00%	0.0
INESC	Portugal	PT e PTC	35.89%	0.9
ITEXAMPLE ACE	Portugal	PT Inovação	4.41%	0.0
Janela Digital	Portugal	PTC	50.00%	2.2
Multicert	Portugal	PT e PTC	20.00%	0.8
NP	Portugal	PT e PTC	6.66%	0.0
Parkubis	Portugal	PTC	2.00%	0.1
PCI-Parque Ciência Tecnologia SA	Portugal	PT Inovação	5.00%	0.1
PT P&F ACE	Portugal	PTC	49.00%	0.0
Startec Global Communication	USA	PTC	0.07%	0.0
Tagusparque	Portugal	PT	5.98%	3.1
Vantec	Portugal	PT	25.00%	0.0
Vortal	Portugal	PT	8.54%	0.0
Vortal SGPS	Portugal	PT	8.54%	0.1
Yunit Serviços ("Yunit")	Portugal	PT	33.33%	2.2
Total	<u>`</u>			20.7

PT Participações	Country	Shareholders	PT's Stake	Book Value (EUR mm)
Entigere Seguradora Inter. de Moçambique	Portugal Mozambique	PT Part. PT Part.	25.00% 5.84%	0.0 0.6
Total	mozamolylo		0.0170	0.6

Minority Stake Valued at Book Value





21.4

5. Appendix

c) Glossary



Glossary Terms used

ARPA	Average Revenue per Advertiser
ARPU	Average Revenue per User
Bacen	Banco Central do Brasil, it is the Brazilian Central Bank
BRL	Acronym for values in Brazilian Real
CAPEX	Capital Expenditures
CVE	Acronym for values in Cape Verdean Escudo
CVM	Comissão de Valores Mobiliários, it is the Brazilian Securities and Exchange Commission
DCF	Valuation methodology based on Discounted Cash Flow
EBIT	Earnings Before Interest and Tax
EBITDA	Earnings Before Interest, Tax, Depreciation and Amortization
EUR	Acronym for values in Euro
FCFF	Free Cash Flow to Firm
PV	Present Value
HUF	Acronym for values in Hungarian Forint
Kd	Cost of debt
Ke	Cost of equity
KES	Acronym for values in Kenyan Shilling
Mkt Cap	Market Capitalization
MZN	Acronym for values in Mozambican Metical
NAD	Acronym for values in Namibian Dollar
OCF	Operating Cash Flow
Opex	Operational Expenses
ROIC	Return on Invested Capital
STD	Acronym for values in Sao Tomean Dobra
USD	Acronym for values in US Dollar
WACC	Weighted Average Cost of Capital



